

ELED_{com}

Sycam

25,0015 ating Celo

998

BATHROOM LIGHTING 2024



WELCOME TO OUR BATHROOM LIGHTING CATALOGUE FOR 2024

Sycamore Lighting has been at the forefront of lighting innovation since 1998. Our dedication to quality has resulted in sustained growth by offering a diverse range of lighting and the very latest in technology. Major investment in new technologies and personnel, together with state of the art testing and training facilities has enabled us to cross over into different market sectors, whilst also retaining our reputation as a major supplier of lighting and control systems to the KBB markets throughout the UK and Europe.

Our Bathroom range features a stunning collection of LED illuminated mirrors & mirror cabinets. A selection of our mirrors and cabinets are tunable white, enabling users to change the colour of the LED from warm white, natural white or to cool white to suit individual preference or decor. Some also feature Bluetooth Speakers, Shaver Sockets or USB charging ports. We also have a comprehensive collection of LED lighting and lighting control systems for the kitchen & bedroom, please contact our sales department on sales@sycamoreLED.com or 0113 286 6686 to request a copy.



5 YEAR GUARANTEE

Contents

Tunable LED Mirror Cabinets	4
Tunable LED Mirrors with Bluetooth Speakers	14
Tunable LED Mirrors	18
Classic LED Mirrors	46
Battery Operated LED Mirrors	58
LED Vanity Mirrors	60
IP65 Fire Rated Dimmable & Switchable LED Downlights	61
IP65 Fire Rated Dimmable LED Downlight	63
Aspen 1 IP44 Tunable LED Ceiling Light with Bluetooth Speaker	64
Aspen 2 IP44 LED Ceiling Light	65
IP44 Pendant Lights	66
IP44 Ceiling Lights	68
IP44 Wall Lights	69
Nova Pro LED Battery Cabinet Light	70
Sirius IP44 LED Cabinet Light	71
Flexible LED Strip	72
Aluminium Extrusion	74
LED Plinth Lights	75
LED Illuminated Glass Shelf	76
Sensors & Switches	78
Extractor Fans	82
Shaver Sockets	84
Bathroom Regulations, Glossary & T & C's	85

SycamoreLED.com

OUR MIRRORS AND CABINETS AT A GLANCE ...

				Dimensions (mm w x h)	Portrait or Landscape								Bluetooth Speakers
Mirror Name	ø	Part Number	Page Number	u) su	ır Lanı	Touch Sensor	5	Tunable White	enne le	Shaver Socre	USB Charaina	Wireless Cr.	⁻¹¹ arg
or N _C	or Type	Num	e Nu	ensic	^r ait o	sh Se	lister	aldie	nab	ver S	Chai	less ,	1004
Mirr	Mirror Type	Part	Pag	Dim	Port	Touc	Demister	Tunc	Dimmable	Sha	USB	Wire	Blue
Balmoral Single	Cabinet	SY9046/SINGLE	4 - 5	550 x 700	Portrait	\checkmark	\checkmark	\checkmark	\checkmark	\checkmark	\checkmark		\checkmark
Balmoral Double	Cabinet	SY9046/DOUBLE	4 - 5	800 x 700	Portrait	\checkmark	\checkmark	\checkmark	\checkmark	\checkmark	\checkmark		\checkmark
Balmoral Triple	Cabinet	SY9046/TRIPLE	6 - 7	1050 x 700	Portrait	\checkmark	\checkmark	\checkmark	\checkmark	\checkmark	\checkmark		
Calgary Single	Cabinet	SY9036 SINGLE	8 - 9	500 x 700	Portrait	\checkmark	\checkmark	\checkmark	\checkmark	\checkmark	\checkmark		
Apollo Single	Cabinet	SY9112	10 - 11	500 x 900	Portrait	\checkmark		\checkmark	\checkmark	\checkmark	\checkmark	\checkmark	\checkmark
Athena Single	Cabinet	SY9035	12 - 13	500 x 700	Portrait	\checkmark	\checkmark	\checkmark	\checkmark	\checkmark			
Hamilton	Mirror	SY9015/Speaker	14 - 15	800 x 600	Landscape	\checkmark	\checkmark	\checkmark	\checkmark				
Windsor	Mirror	SY9016/Speaker	16 - 17	600 x 800	Portrait	\checkmark	\checkmark	\checkmark	\checkmark				
Windsor 2	Mirror	SY9049/Speaker	16 - 17	500 x 700	Portrait	$\overline{\mathbf{A}}$	$\overline{\mathbf{A}}$	$\overline{\mathbf{A}}$	$\overline{\mathbf{A}}$				
Valletta Black	Mirror with Strap	SY9108BL	18 - 19	600 dia	Round	\checkmark	\checkmark	\checkmark	\checkmark				
Valletta Gold	Mirror with Strap	SY9108G	18 - 19	600 dia	Round	, V			$\overline{\checkmark}$				
Nara Pebble	Mirror	SY9110	20 - 21	550 x 800	Both				$\overline{\checkmark}$				
Berlin	Mirror	SY9111	22 - 23	400 x 800	Portrait	\checkmark		\checkmark	$\overline{\checkmark}$				
Porto	Mirror	SY9062	24 - 25	600 x 700	Portrait	$\overline{\checkmark}$			$\overline{\checkmark}$	\checkmark			
Georgia	Mirror	SY9034	26 - 27	600 dia	Round	$\overline{\checkmark}$							
Langley	Mirror	SY9033	28 - 29	500 x 700	Both								
Halifax	Mirror	SY9029	30 - 31	500 x 700	Both								
Saturn 1	Mirror	SY9030	32 - 33	500 x 600	Both	\checkmark		\checkmark					
Saturn 2	Mirror	SY9031	32 - 33	900 x 600	Both	· /	· /	· /					
Saturn 3	Mirror	SY9032	33 - 33	1150 x 600	Both	$\overline{\checkmark}$	· /	\checkmark					
Reims	Mirror	SY9059	34 - 35	500 x 700	Portrait	\checkmark	· /	\checkmark					
Kingston	Mirror	SY9047	36 - 37	500 x 700	Portrait	· /	· /	· /	./	_/			
Milton	Mirror	SY9007	38 - 39	600 x 800	Portrait	·		·		Ť			
Stratford	Mirror	SY9008	40 - 41	600 x 800	Portrait	· /	· /	· /					
Sudbury	Mirror	SY9009	42 - 43	600 dia	Round	\checkmark	\checkmark	\checkmark	\checkmark				
Hera	Mirror	SY9027	44 - 45	500 x 700	Portrait	$\overline{\checkmark}$				\checkmark			
Ares	Mirror	SY9028	44 - 45	390 x 500	Portrait	$\overline{\checkmark}$				$\overline{\checkmark}$			
Polar	Mirror	SY9106	46 - 47	500 x 700	Both	$\overline{\checkmark}$							
Bailey	Mirror	SY9105	48 - 49	500 x 700	Portrait								
Belice	Mirror	SY9102	50 - 51	500 x 700	Portrait	$\overline{\checkmark}$	· /			\checkmark			
Malmo	Mirror	SY9100	50 - 51	390 x 500	Portrait	\checkmark	\checkmark			\checkmark			
Stockholm	Mirror	SY9104	52 - 53	600 x 800	Both	\checkmark	\checkmark						
Helsinki	Mirror	SY9101	52 - 53	500 x 700	Both	\checkmark	\checkmark						
Oslo	Mirror	SY9060	54 - 55	600 dia	Round	\checkmark	\checkmark						
Florence	Mirror	SY9061	56 - 57	390 x 500	Portrait	\checkmark							
Comino 1	Battery Mirror	SY9107/1	58 - 59	390 x 500	Portrait								
Comino 2	Battery Mirror	SY9107/2	58 - 59	500 x 700	Portrait								







BALMORAL

TUNABLE LED MIRROR CABINET WITH BLUETOOTH SPEAKER, SHAVER SOCKET, USB CHARGING & DEMISTER

This stunning single or double door illuminated LED Mirror cabinet is part of our Nouveau Noir range of matt black light fittings and accessories, and features a whole host of features. Complete with Bluetooth Speaker, a USB charging port and a built-in shaver socket, the Balmoral covers all requirements.

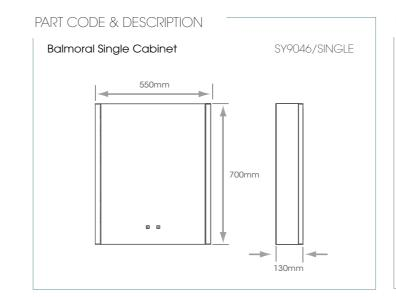
Internally, the Balmoral has a stylish matt black design, with a mirrored panel on the inside of the door and at the rear of the cabinet, along with two adjustable height glass shelves for storing bathroom accessories. Externally, the cabinets have mirrored panels to both sides, as well as both under and over cabinet illumination for a sleek look.

The diffused illuminated border to the front of the cabinets pr light output with no dark spots. The Tunable function enables us most suitable colour temperature for their décor or individual p white, natural white or cool white. It can also be dimmed to cr ambience.

The mirrors stay fog free due to the built-in demister pad, w automatically after 30 minutes. The mirrors also have an IP44 suitable for use in a bathroom environment.







С€ЦК□ᠿℤконѕ

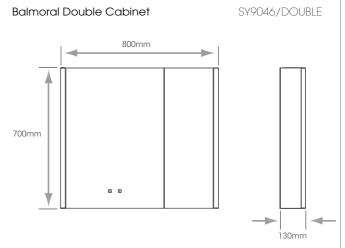
ovides a uniform ars to choose the reference, warm eate the desired

iich switches off rating making it





PART CODE & DESCRIPTION





BALMORAL TRIPLE TUNABLE LED MIRROR CABINET WITH BLUETOOTH SPEAKER,

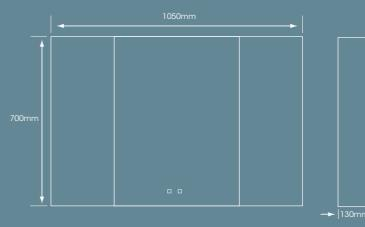
SHAVER SOCKET, USB CHARGING & DEMISTER

This stunning triple door illuminated LED Mirror cabinet is part of our Nouveau Noir range of matt black light fittings and accessories, and features a whole host of features. Complete with Bluetooth Speaker, a USB charging port and a built-in shaver socket, the Balmoral covers all requirements.

Internally, the Balmoral has a stylish matt black design, with mirrored panels on the inside of the doors and at the rear of the cabinet. All three doors open to reveal two adjustable shelves in each section. Externally, the cabinets have mirrored panels to both sides, as well as both under and over cabinet illumination for a sleek look.

The diffused illuminated border to the front of the cabinet provides a uniform light output with no dark spots. The Tunable function enables users to choose the most suitable colour temperature for their décor or individual preference, warm white, natural white or cool white. It can also be dimmed to create the desired ambience.

The mirror stays fog free due to the built-in demister pad, which switches off automatically after 30 minutes. The mirrors also have an IP44 rating making it suitable for use in a bathroom environment.





ETOOTH SPEAKER, ISTER

SY9046/TRIPLE



_____ ım∣ ∢__

Power Supply Cable Length Guarantee

240V 900mm 5 Years





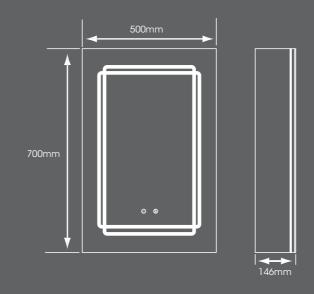
TUNABLE LED MIRROR CABINET WITH SHAVER SOCKET, USB CHARGING& DEMISTERSY9046/SINGLE

The Calgary single door illuminated LED mirror cabinet features a built-in shaver socket and a USB charging port. Externally, the cabinet has mirrored panels to either side for a sleek look.

The diffused illuminated border to the front of the cabinet provides a uniform light output with no dark spots. The Tunable function enables users to choose the most suitable colour temperature for their décor or individual preference, warm white, natural white or cool white. It can also be dimmed to create the desired ambience.

Internally, there are three adjustable glass shelves to store bath and a mirrored panel on the internal door.

The mirror stays fog free due to the built-in demister pad, we automatically after 30 minutes. The mirrors also have an IP44 suitable for use in a bathroom environment.

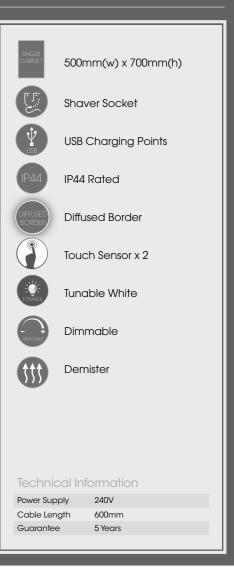




С€ЁК□ᠿѮҝонѕ

om accessories,

ich switches off rating making it











APOLLO

TUNABLE LED MIRROR CABINET WITH BLUETOOTH SPEAKER, SHAVER SOCKET, USB CHARGING & WIRELESS CHARGER

The Apollo single door illuminated LED mirror cabinet features | speakers, a built-in shaver socket, a USB charging port and a v point. Externally, the cabinets have mirrored panels to either side

The diffused illuminated border to the front of the cabinet provides a uniform light output with no dark spots. The Tunable function enables users to choose the most suitable colour temperature for their décor or individual preference, warm white, natural white or cool white. It can also be dimmed to create the desired ambience.

Internally, there are three shelves to store bathroom accessorie panel on the internal door. The mirror also has an IP44 rating r for use in a bathroom environment.

Available early 2024



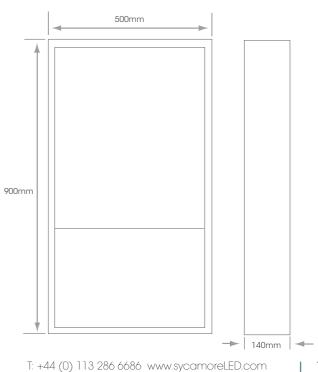


SY9112

puilt-in Bluetooth rireless charging for a sleek look.

, and a mirrored laking it suitable

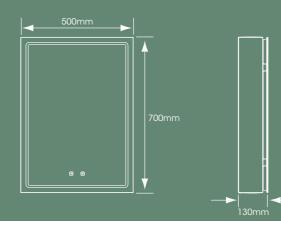






ATHENA TUNABLE LED MIRROR CABINET WITH SHAVER SOCKET & DEMISTER

The Athena single door illuminated LED Mirror cabinet features a built in shaver socket, & three adjustable height glass shelves within the cabinet to store bathroom accessories. A further mirrored panel is situated on the internal side of the door. Externally, the cabinet has mirrored panels to either side for a sleek look.








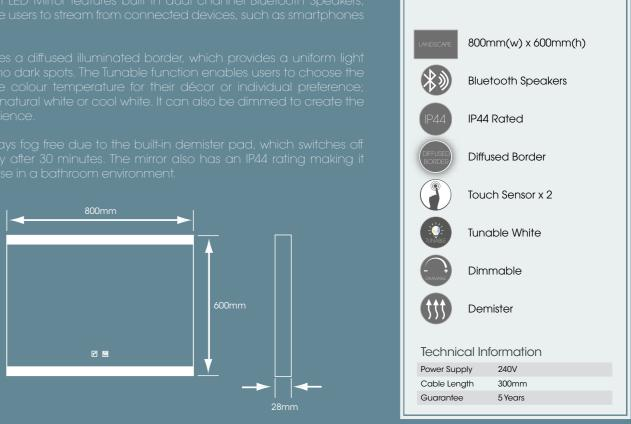
SY9035







HAMILTON TUNABLE LED MIRROR WITH BLUETOOTH SPEAKER & DEMISTER





С€ЁС□ᠿℤконѕ

SY9015/SPEAKER



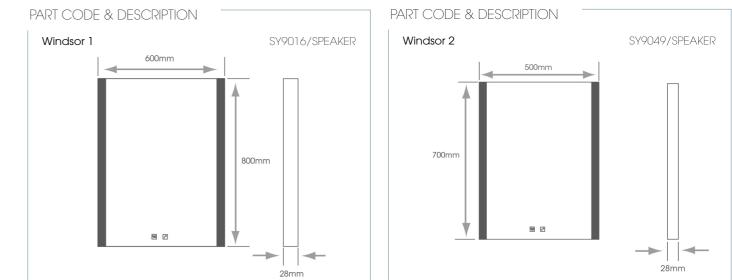


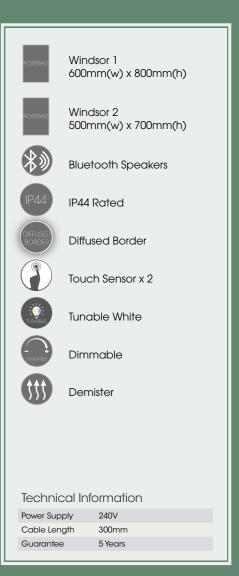



















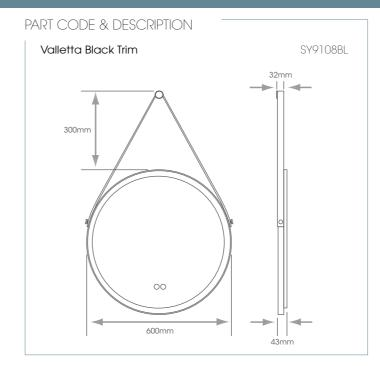
VALLETTA TUNABLE LED MIRROR WITH DEMISTER

The Valletta LED Mirror features an on-trend leather strap, as w illuminated border to all edges of the mirror, which provides output all around the mirror with no dark spots.

The Tunable function enables users to choose the most s emperature for their décor or individual preference, warm white or cool white. It can also be dimmed to create the desired amb

The mirror stays fog free due to the built-in demister pad, wh automatically after 30 minutes. The mirror also has an IP44 r suitable for use in a bathroom environment.

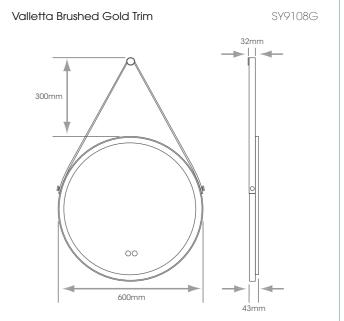








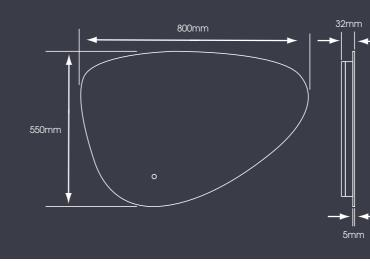






NARA PEBBLE

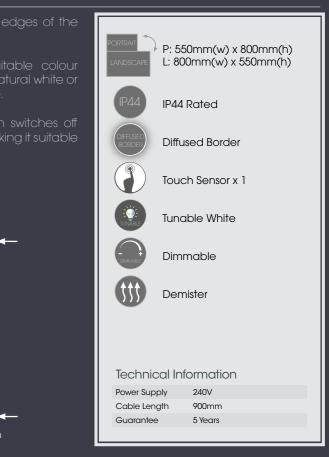
TUNABLE LED MIRROR WITH DEMISTER






С€ЁК□ᠿℤконѕ

SY9110

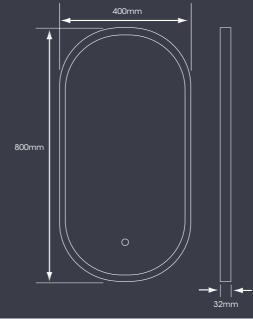






TUNABLE LED MIRROR WITH DEMISTER

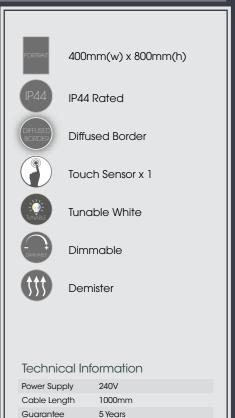
stays fog free due to the built-in demister pad, which switches off automatically after 30 minutes. The mirror also has an IP44 rating making it suitable for use in a





С€ЁСССА́⊻конѕ

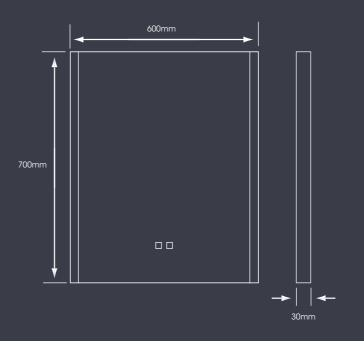
SY9111





PORTO TUNABLE LED MIRROR WITH DEMISTER

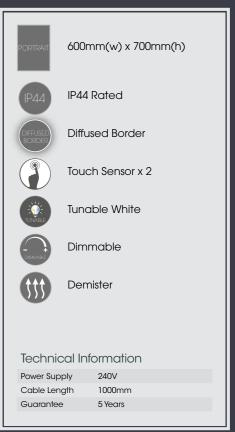
Available early 2024.






С€ЁК□ᠿℤконѕ

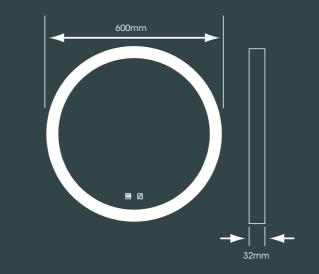
SY9062







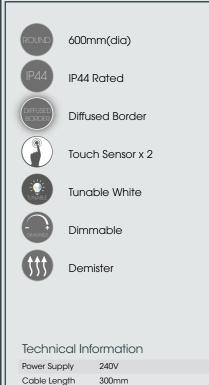
GEORGIA TUNABLE LED MIRROR WITH DEMISTER & BLACK TRIM





SY9034




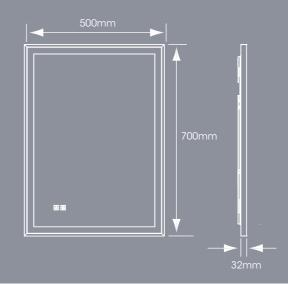


5 Years



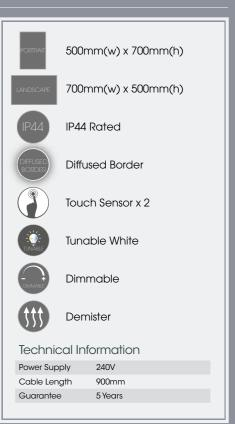
Guarantee







SY9033





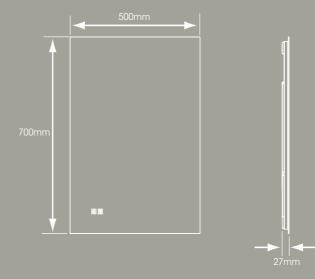


HALIFAX TUNABLE LED MIRROR WITH DEMISTER

The Halifax LED Mirror features a diffused illuminated border t mirror, which provides a uniform light output behind the mi spots. The Halifax can be situated portrait or landscape.

The Tunable function enables users to choose the most temperature for their décor or individual preference, warn white or cool white. It can also be dimmed to create the desi

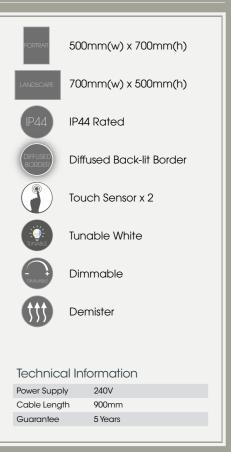
The mirror stays fog free due to the built-in demister pad, w automatically after 30 minutes. The mirror also has an IP44 suitable for use in a bathroom environment.





SY9029

- ne rear of the with no dark
- iitable colour white, natural d'ambience.
- h switches off ing making it









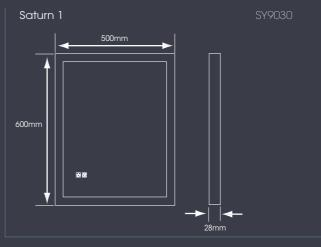


SATURN 1, 2 & 3

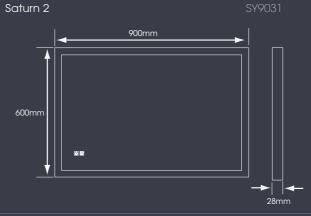
TUNABLE LED MIRROR WITH DEMISTER

have an IP44 rating making them suitable for use in a bathroom environment. These mirrors can be positioned portrait or landscape to suit, and are available in three different sizes.

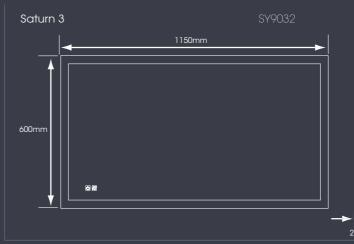
PART CODE & DESCRIPTION



PART CODE & DESCRIPTION



PART CODE & DESCRIPTION







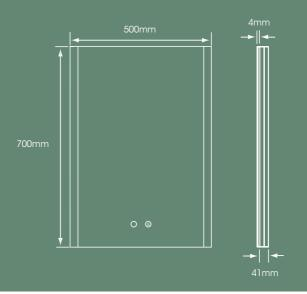




This LED Mirror features a diffused illuminated border to the left o mirror, which provides a uniform light output with no dark spots.

The Tunable function enables users to choose the most suitable colour temperature for their décor or individual preference, warm white, natural white or cool white. It can also be dimmed to create the desired ambience.

The mirror stays fog free due to the built-in demister pad, whic automatically after 30 minutes. The mirror also has an IP44 rc suitable for use in a bathroom environment.

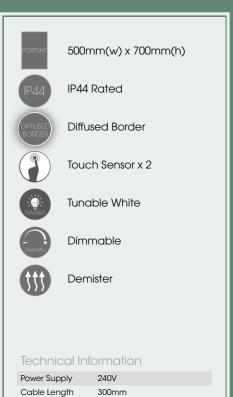




SY9059

nd right of the


h switches off: ting making it



5 Years




Guarantee



KINGSTON TUNABLE LED MIRROR WITH SHAVER SOCKET & DEMISTER

This LED Mirror features a diffused illuminated border to the rear of the mirror





С€ЁЁ□ᠿℤконѕ

SY9047



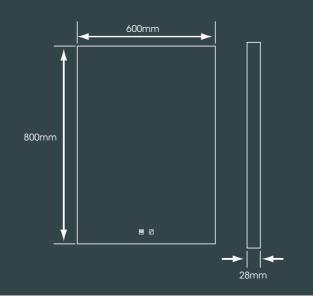


TUNABLE LED MIRROR WITH DEMISTER

The Milton LED Mirror features a diffused illuminated border to a mirror, which provides a uniform light output to the mirror with n

The Tunable function enables users to choose the most suitable colour emperature for their décor or individual preference, warm white, natural white or cool white. It can also be dimmed to create the desired ambience.

The mirror stays fog free due to the built-in demister pad, whic automatically after 30 minutes. The mirror also has an IP44 rat suitable for use in a bathroom environment.



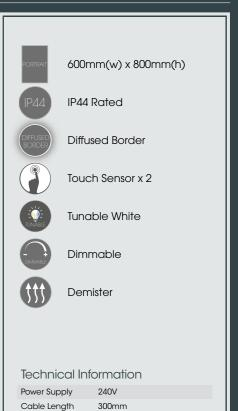


С€ЁЁ□ᠿѮҝонѕ

SY9007

l edges of the 5 dark spots.

h switches off ing making it



5 Years



Guarantee

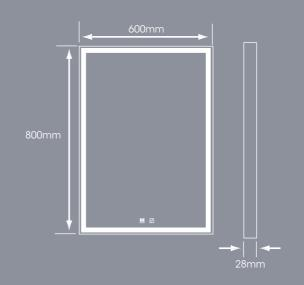


STRATFORD TUNABLE LED MIRROR WITH DEMISTER

The Stratford LED Mirror features a diffused illuminated border the mirror, which provides a uniform light output around the dark spots.

The Tunable function enables users to choose the most temperature for their décor or individual preference, warn white or cool white. It can also be dimmed to create the desi

The mirror stays fog free due to the built-in demister pad, wh automatically after 30 minutes. The mirror also has an IP44 r suitable for use in a bathroom environment.





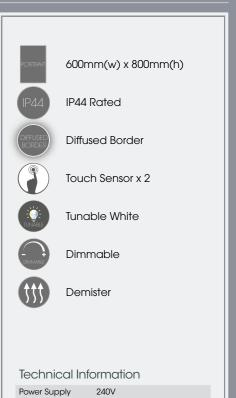
С€ЁЁ□ᠿℤконѕ

SY9008

o all edges of mirror with no

itable colour vhite, natural d'ambience.

n switches off ing making it



300mm

5 Years



Cable Length

Guarantee



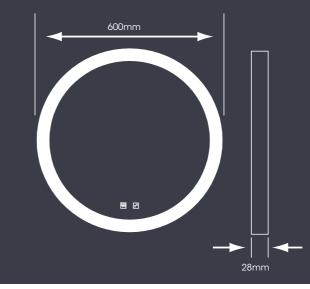
42

SUDBURY TUNABLE LED MIRROR WITH DEMISTER

The Sudbury LED Mirror features a diffused illuminated border to all edges of the mirror, which provides a uniform light output all around the mirror with no dark spots.

The Tunable function enables users to choose the most suitable colour temperature for their décor or individual preference, warm white, natural white or cool white. It can also be dimmed to create the desired ambience.

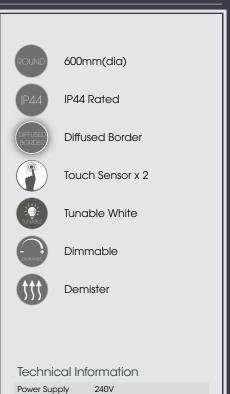
The mirror stays fog free due to the built-in demister pad, which switches off automatically after 30 minutes. The mirror also has an IP44 rating making it suitable for use in a bathroom environment.





С€ЁЁ□ᠿℤҝонѕ

SY9009



300mm

5 Years

Cable Length

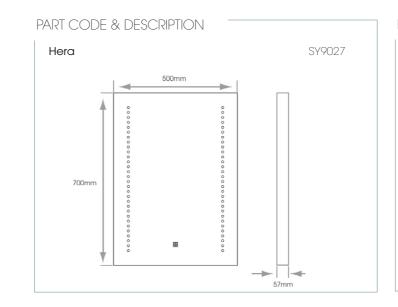
Guarantee



HERA & ARES

TUNABLE LED MIRROR WITH SHAVER SOCKET & DEMISTER











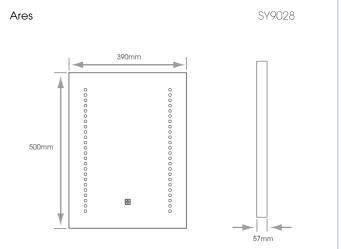


Hera 500mm(w) x 700mm(h) Ares 390mm(w) x 500mm(h) Shaver Socket IP44 Rated Multi LED Points Touch Sensor x 1 Tunable White Dimmable Demister Technical Information 240V

Power Supply Cable Length Guarantee

900mm 5 Years

PART CODE & DESCRIPTION



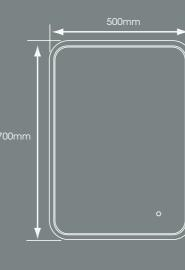


POLAR LED MIRROR WITH DEMISTER

The Polar LED Mirror features a Natural White (4000K) internal diff border all around the mirror with no dark spots, with stylish blac

The mirror stays fog free due to the built-in demister pad, wh automatically after 30 minutes. The mirror also has an IP44 r suitable for use in a bathroom environment.

The Polar can be positioned portrait or landscape.







Ҁ€Ц҉҉ШѼѮҝонѕ


SY9106

sed illuminated curved edges.

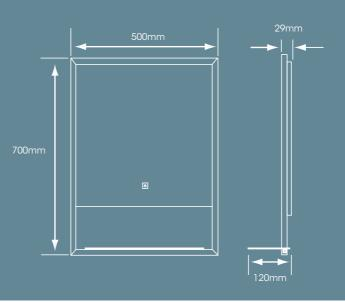
ch switches off ating making it







BAILEY LED MIRROR WITH SHELF & DEMISTER





С€ЁЁ□ᠿॾ҄ҝонѕ

SY9105



Technical Information

Power Supply 240V Cable Length Guarantee

500mm 5 Years





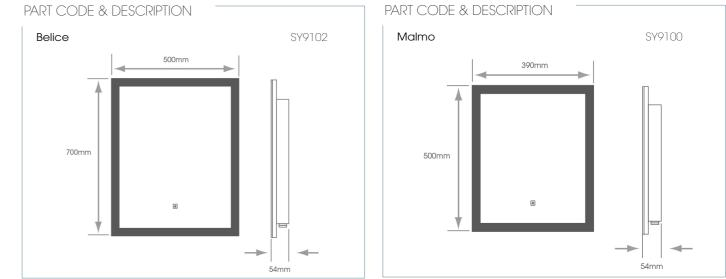




BELICE & MALMO LED MIRROR WITH SHAVER SOCKET & DEMISTER















52

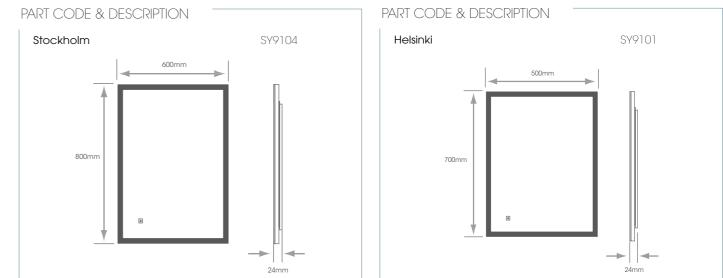


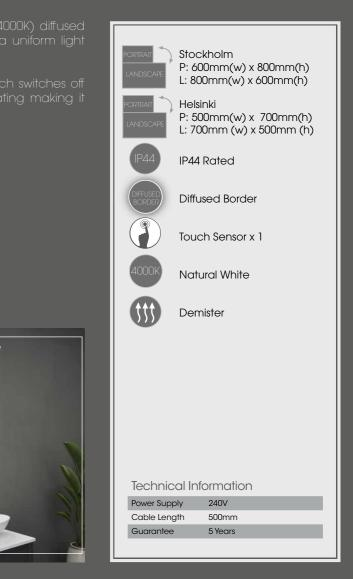
STOCKHOLM & HELSINKI С€ЦК□ᠿℤконѕ

LED MIRROR WITH DEMISTER







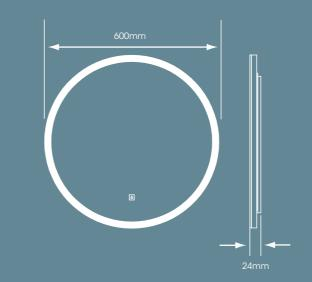




LED MIRROR WITH DEMISTER

The Oslo LED Mirror features a natural white (4000K) diffused illu to the front of the mirror, which provides a uniform light outpu mirror, with no dark spots.

The mirror stays fog free due to the built-in demister pad, wh automatically after 60 minutes. The mirror also has an IP44 r suitable for use in a bathroom environment.

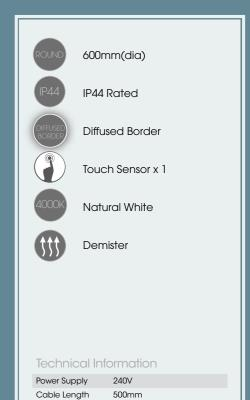




SY9060

ninated border all around the

ch switches off ating making it



5 Years



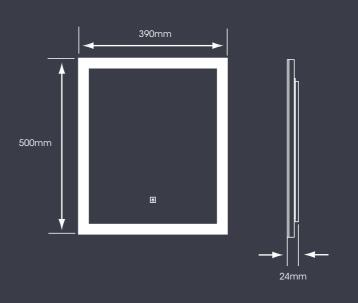
Guarantee



FLORENCE LED MIRROR

The Florence LED Mirror features a natural white (4000K) diffu oorder to the front of the mirror, which provides a uniform light o the mirror, with no dark spots.

The mirror also has an IP44 rating making it suitable for use environment.






С€ЁК□ᠿℤконѕ

SY9061

sed illuminated utput all around

in a bathroom







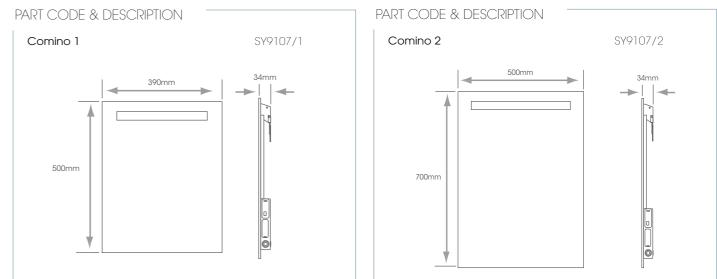




COMINO 1 & 2LITHIUM BATTERY LED MIRROR WITH DEMISTER



Removable rechargeable battery pack







Comino 1 390mm(w) x 500mm(h)

Comino 2 500mm(w) x 700mm(h)

Rechargeable Battery

Diffused LED Panel

Natural White

IP44 Rated

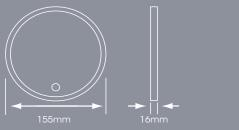
Technical Information

Guarantee 2 Years

Power Supply 3.7V 2500mAh Lithium Battery

LORRAINE PORTABLE LED VANITY MIRROR RECHARGEABLE LITHIUM BATTERY





TITAN PORTABLE LED VANITY MIRROR RECHARGEABLE LITHIUM BATTERY



The elegant Lorraine compact mirror is rechargeable using a USB cable (included), and lasts for up to 2 hours when fully charged. Simply touch the mirror to turn on or off.

The mirror comes with its own stand, but also features a reusable adhesive back to stick to surfaces such as ceramic, marble, acrylic, porcelain, enamel, and other mirrors.

It also has 2 x magnification, and built in eye protection with extreme low blue light. Available in natural white which closely simulates natural daylight.

ECHNICAL INFO	
Lithium Battery	5V
Recharge Time	1.5 hours, from no charge to full charge
Charging	Via USB cable (included)
Colour Appearance	Natural White
Sensor	Touch/on/off
IP Rating	IP20
Guarantee	12 Months

PART CODE & DESCRIPTION

Lorraine Rechargeable LED Vanity Mirror SY9011

This stylish Titan mirror features an illuminated halo ring which is activated and dimmed at the touch of the built in button. The mirror also features a sensor, which turns the light off after 20 seconds if it senses no movement. The sensor stays activated for 15 minutes so will switch the light on again if it senses further movement. After this period it will enter a sleep state and will require re-activating via the button.

It is rechargeable using a USB cable (included), and lasts for up to 2 hours when fully charged.

ECHNICAL INFO	
Lithium Battery	5V
Battery Capacity	4000mAh
Recharge Time	3 hours, from no charge to full charge
Charging	Via USB cable (included)
Colour Appearance	Natural White
Sensor	Touch/on/off/dimming
IP Rating	IP20
Guarantee	12 Months

PART CODE & DESCRIPTION


Titan Rechargeable LED Vanity Mirror SY9021


(€ЁК⊕ѾѼҴ

RIGA PLUS switchable dimmable iP65 fire rated downlight









Choose from 3000K, 4000K or 6000K by simply choosing your preference using the integrated switch on the front of the fitting. It is also fully dimmable from most standard wall dimmers, and also includes the power converter. The light output is equivalent to a 50W GU10 halogen lamp, but due to the latest LED technology it uses 85% less energy, helping to save money and the environment.

This ultra slim fitting is designed to allow loft insulation to be continuously run over the back of the fitting (IC Rated), and features a speed fit, tool free, loop in - loop out terminal. The colour appearance can be changed at any time without removing the fitting from the ceiling by simply removing the bezel.

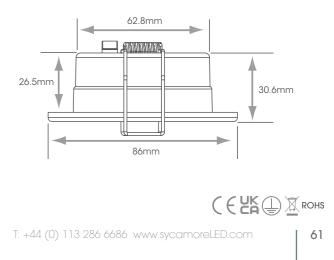
TECHNICAL INFO

Power Supply	240∨
Colour Appearance	Switchable - Warm, Natural or Cool
Colour Temperature	Switchable - 3000K, 4000K or 6000K
Wattage	6W
Beam Angle	40°
Total Lumens	WW - 593Im NW - 680Im, CW - 635Im
IP Rating	IP65
Colour Rendering Index	>Ra 80
Finish	White (Chrome, Brushed Nickel, & Matt Black available to purchase separate)
Cut Out Size	65mm

PART CODE & DESCRIPTION

Riga Plus LED Downlight White	SY9050WH
ADDITIONAL BEZELS	
Chrome Bezel	SY9051CC
Brushed Nickel Bezel	SY9051BN
Matt Black Bezel	SY9051BK
Gold Bezel	SY9051G
Copper Bezel	SY9051CO


Power Converter Included



RIGA TRIO SWITCHABLE DIMMABLE IP65 FIRE RATED DOWNLIGHT







Choose from 3000K, 4000K or 6000K by simply choosing your preference using the integrated switch on the fitting. It is also fully dimmable from most standard wall dimmers, and also includes a built-in power converter.

The light output is equivalent to a 50W GU10 halogen lamp, but due to the latest LED technology it uses 85% less energy, helping to save money and the environment.

The fitting is designed to allow loft insulation to be continuously run over the back of the fitting (IC Rated), and features a loop in - loop out clip block.

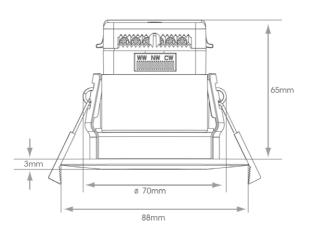
TECHNICAL INFO	

Power Supply	240V
Colour Appearance	Switchable - Warm, Natural or Cool
Colour Temperature	Switchable - 3000K, 4000K or 6000K
Wattage	8W
Beam Angle	60°
Total Lumens	WW - 782lm NW - 916lm, CW - 805lm
IP Rating	IP65
Colour Rendering Index	>Ra 80
Finish	White (Chrome, Brushed Nickel, Matt Black & Gold available to purchase separate)
Cut Out Size	70mm

PART CODE & DESCRIPTION

Riga Trio LED Downlight White	SY9004WH
ADDITIONAL BEZELS	
Chrome Bezel	SY9006CC
Brushed Nickel Bezel	SY9005BN
Matt Black Bezel	SY9005BL
Gold Bezel	SY9005G
Copper Bezel	SY9005CO

Power Converter Included



RIGA UNO DIMMABLE IP65 FIRE RATED DOWNLIGHT


This ultra slim fitting is designed to allow loft insulation to be continuously run over the back of the fitting (IC Rated), and features a speed fit, tool free, loop in - loop out terminal.

The fitting comes complete with a white bezel, but other colour options are also available to purchase separate, listed below.

Available in either warm or natural white, It is also fully dimmable from most standard wall dimmers, and also includes the power converter. The light output is equivalent to a 50W GU10 halogen lamp, but due to the latest LED technology it uses 85% less energy, helping to save money and the environment.







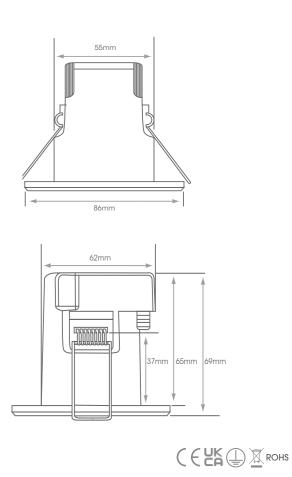
TECHNICAL INFO

Power Supply	240V
i owei suppiy	240 V
Colour Appearance	Warm or Natural White
Colour Temperature	2700K - 3500K or 4000K - 4500K
Wattage	6W
Beam Angle	40°
Total Lumens	600lm
IP Rating	IP65
Colour Rendering Index	>Ra 80
Finish	White (Chrome, Brushed Nickel, & Matt Black available to purchase separate)
Cut Out Size	68mm - 70mm


PART CODE & DESCRIPTION

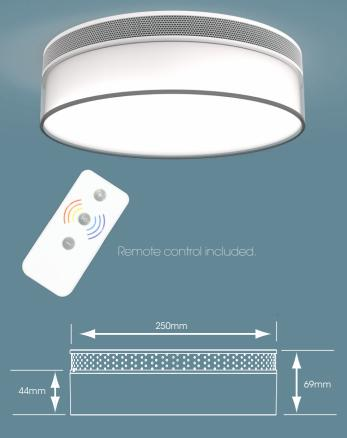
Riga Uno LED Downlight Warm White Riga Uno LED Downlight Natural White	SY9057WW SY9057NW
ADDITIONAL BEZELS	
Chrome Bezel	SY9051CC
Brushed Nickel Bezel	SY9051BN
Matt Black Bezel	SY9051BK
Gold Bezel	SY9051G
Copper Bezel	SY9051CO

Power Converter Included



ASPEN] TUNABLE LED CEILING LIGHT IP44 & WITH BLUETOOTH SPEAKER







This unique ceiling light features a Bluetooth Speaker, enabling users to stream music from connected devices such as smartphones or tablets, and is also tunable white using the supplied remote control.

Choose the desired colour temperature to suit the installation, from warm white, to natural white and to cool white, as well as dim and switch on or off, by simply using the remote control.

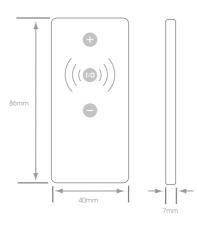
This fitting also provides a uniform light output due to the edge lit feature.

TECHNICAL INFO	
Power Supply	240V
Guarantee	5 Years
Colour Appearance	Tunable White (Warm, Natural, Cool)
Colour Temperature	Tunable (2700K, 4000K, 6500K)
Total Lumens	1200lm
Colour Rendering Index	>Ra 80
Wattage	17W (+6W Speaker)
IP Rating	IP44

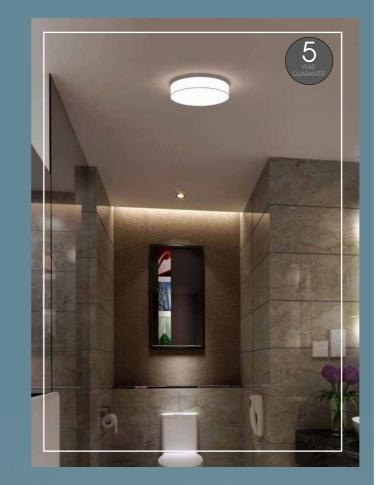
PART CODE & DESCRIPTION


Aspen 1 IP44 Tunable LED Ceiling Light	
with Bluetooth Speaker	SY9012

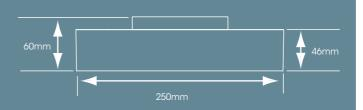
No Power Converter Required



ASPEN 2 1P44 LED CEILING LIGHT







This IP44 rated downlight is perfect for situating in a bathroom. Available in natural white, this fitting provides a uniform light output due to the edge lit feature.

TECHNICAL INFO

Power Supply	240V
Guarantee	5 Years
Colour Appearance	Natural White
Colour Temperature	4000K - 4500K
Total Lumens	1200lm
Colour Rendering Index	>Ra 80
Wattage	17W
IP Rating	IP44

PART CODE & DESCRIPTION

Aspen 2 IP44 LED Ceiling Light

SY9010

No Power Converter Required



EDEN E27 IP44 PFNDANT

240V

included)

Black finish

Adjustable flex

Height: 400 - 1300mm

Diameter: 250mm

Pendant Height: 300mm

Requires 1 x E27 lamp (not



PART CODE & DESCRIPTION

Eden E27 IP44 Pendant	SY8823BL
Lamp Options (Warm White)	
E27 Filament 5W LED Lamp (dimmable) Round	CR7239
E27 Filament LED Lamp (dimmable) GLS	SY7986/E27GLS
E27 Filament LED Lamp (dimmable) Candle	SY7986/E27

COLORADO E27 IP44 PENDANT AVON E27 IP44 PENDANT



- 240V Requires 1 x E27 lamp (not included)
- Antique brass finish
- Adjustable flex
- Height: 350 1250mm
- Pendant Height: 250mm
- Diameter: 300mm

PART CODE & DESCRIPTION

Colorado Antique Brass E27 IP44 Pendant	SY8824AB
Lamp Options (Warm White)	
E27 Filament 5W LED Lamp (dimmable) Round	CR7239
E27 Filament LED Lamp (dimmable) GLS	SY7986/E27GLS
E27 Filament LED Lamp (dimmable) Candle	SY7986/E27

HUDSON E27 IP44 PENDANT



66

240

- Requires 1 x E27 lamp (not included)
- Chrome glass shade
- Adjustable flex
- Height: 330 1230mm
- Pendant Height: 250mm
- Diameter: 230mm

COLORADO E27 IP44 PENDANT

- 240V Requires 1 x E27 lamp (not
- included)
- Black finish
- Adjustable flex Height: 350 - 1250mm
- Pendant Height: 250mm
- Diameter: 300mm

240V

included)

Black finish

Adjustable flex

Height: 310 - 1210mm

Diameter: 350mm

Pendant Height: 210mm

Requires 1 x E27 lamp (not

PART CODE & DESCRIPTION

Colorado Black E27 IP44 Pendant	SY8824BL	
Lamp Options (Warm White)		
E27 Filament 5W LED Lamp (dimmable) Round	CR7239	
E27 Filament LED Lamp (dimmable) GLS	SY7986/E27GLS	
E27 Filament LED Lamp (dimmable) Candle	SY7986/E27	

PART CODE & DESCRIPTION

Avon E27 IP44 Pendant
Lamp Options (Warm White)
E27 Filament 5W LED Lamp (dimmable) Round
E27 Filament LED Lamp (dimmable) GLS
E27 Filament LED Lamp (dimmable) Candle

MADEIRA E27 IP44 PENDANT



PART CODE & DESCRIPTION

Madeira E27 IP44 Pendant	SY8827	
Lamp Options (Warm White)		
E27 Filament 5W LED Lamp (dimmable) Round	CR7239	
E27 Filament LED Lamp (dimmable) GLS	SY7986/E27GLS	
E27 Filament LED Lamp (dimmable) Candle	SY7986/E27	

YUKON F27 IP44 PENDANT

- 240V
- Requires 1 x E27 lamp (not
- included)
- Chrome finish
- Adjustable flex •
- Height: 280 1180mm Pendant Height: 180mm
- Diameter: 280mm

PART CODE & DESCRIPTION
Yukon E27 IP44 Pendant

Lamp Options (Warm White) E27 Filament 5W LED Lamp (dimmable) Round E27 Filament LED Lamp (dimmable) GLS E27 Filament LED Lamp (dimmable) Candle

CR7239 SY7986/E27GLS SY7986/E27

SY8828CC

CLYDE E27 IP44 PENDANT



240V

- Requires 1 x E27 lamp (not included)
- Clear glass shade
- Adjustable Flex
- Height: 250 1150mm
- Pendant Height: 250mm Diameter: 280mm

PART CODE & DESCRIPTION

Clyde E27 IP44 Pendant Lamp Options (Warm White) E27 Filament 5W LED Lamp (dimmable) Round E27 Filament LED Lamp (dimmable) GLS

CR7239 SY7986/E27GLS E27 Filament LED Lamp (dimmable) Candle SY7986/E27

DANUBE E27 IP44 PENDANT



E27

- 240V
- Requires 1 x E27 lamp (not included)

SY8830AC

- Clear & smoky glass shade
- Adjustable flex
- Height: 310 1210mm Pendant Height: 210mm
- Diameter: 150mm

SY8832

Lamp Options (Warm White)			
Danube E27 IP44 Pendant			
PART CODE & DESCRIPTION			

Lamp Options (Warm White)	
E27 Filament 5W LED Lamp (dimmable) Round	CR7239
E27 Filament LED Lamp (dimmable) GLS	SY7986/E27GL
E27 Filament LED Lamp (dimmable) Candle	SY7986/E27

PART CODE & DESCRIPTION Hudson E27 IP44 Pendant SY8826 Lamp Options (Warm White) E27 Filament 5W LED Lamp (dimmable) Round CR7239 E27 Filament LED Lamp (dimmable) GLS SY7986/E27GLS E27 Filament LED Lamp (dimmable) Candle



SV8825BI

SY7986/E27

CR7239	
SY7986/E27GLS	

SY7986/E27

- 240V
- Requires 1 x E27 lamp (not included) Holographic chrome shade.
- (Please note each shade is unique in design)
- Adjustable flex Height: 330 - 1230mm
- Pendant Height: 250mm
- Diameter: 230mm

NILE E27 IP44 PENDANT



- 240V
- Requires 1 x E27 Jamp (not included)
- Smoky black glass shade
- Adjustable flex
- Height: 350 1250mm
- Pendant Height: 250mm
- Diameter: 300mm

PART CODE & DESCRIPTION

Nile E27 IP44 Pendant

Lamp Options (Warm White)

E27 Filament 5W LED Lamp (dimmable) Round E27 Filament LED Lamp (dimmable) GLS E27 Filament LED Lamp (dimmable) Candle

SY8829

CR7239 SY7986/E27GLS SY7986/E27

OHIO E27 IP44 PENDANT



240V

- Requires 1 x E27 lamp (not included)
- Clear glass shade
- Adjustable flex
- Height: 310 1210mm
- Pendant Height: 210mm
- Diameter: 250mm

PART CODE & DESCRIPTION

Ohio E27 IP44 Pendant

Lamp Options (Warm White)

E27 Filament 5W LED Lamp (dimmable) Round E27 Filament LED Lamp (dimmable) GLS E27 Filament LED Lamp (dimmable) Candle

SV8831

CR7239 SY7986/E27GLS SY7986/E27

I FNA F27 IP44 PFNDANT



240V

- Requires 1 x E27 lamp (not included)
- Smoky black glass shade with dimples
- Adjustable flex
- Height: 350 1250mm
- Pendant Height: 250mm
- Diameter: 260mm

PART CODE & DESCRIPTION

Lena E27 IP44 Pendant

Lamp Options (Warm White)

E27 Filament LED Lamp (dimmable) Candle

SY8833

SY7986/E27

RIA CEILING LIGHT



PART CODE & DESCRIPTION

PART CODE & DESCRIPTION

E27

Cheston Ceiling Light (lamp not included)

IONA CEILING LIGHT

Ria Ceiling Light (lamp not included)

CHESTON CEILING LIGHT

IP44 Rated - Suitable for bathroom zone 2

- Requires 5 x G9 LED lamps (max 3W, not included)
- Chrome plated metalwork with alass crystal shades

Projection: 160mm

IP44 Rated - Suitable for

Requires 1 x E27 lamp

metalwork with clear

IP44 Rated - Suitable for

Requires 1 x E27 lamp

(max 10W, not included)

metalwork with faceted

bathroom zone 2

Chrome plated

Projection: 285mm

glass crystals

Dia: 285mm

ribbed glass shade

Projection: 300mm

Dia: 240mm

(max 10W, not included)

bathroom zone 2

Chrome plated

Dia: 450mm

SY97954

SY97989

G9

PART CODE & DESCRIPTION

Alisona Ceiling Light (lamp not included)

CHESWICK CEILING LIGH IP44 Rated - Suitable for

ALISONA CEILING LIGHT

Cheswick Ceiling Light (lamp not included)

MI STON CEILING LIGHT



PART CODE & DESCRIPTION

Milston Ceiling Light (lamp not included)

PUI SA CEILING LIGHT

Iona Ceiling Light (lamp not included)



PART CODE & DESCRIPTION

Pulsa Ceiling Light (lamp not included)

SHIMMER CEILING LIGHT

- bathroom zone 2
- metalwork with high quality K9 clear crystals
- Dia: 345mm

PART CODE & DESCRIPTION

Shimmer Ceiling Light (lamp not included)

All fittings shown on this page are suitable for zone 1 if used in conjunction with a 30MA RCD. For lamp options please visit our website

AXIS LED WALL LIGHT



- Built in 15W LED (6500K) Total lumens 1350lm
- Supplied with rocker
- White ribbed and chrome effect plastic
- Projection: 70mm
- Height: 52mm
- Width: 598mm

PART CODE & DESCRIPTION

Moda LED Wall Light Cool White

SY93493

SY78158

NEWHAM WALL LIGHT



- IP44 Rated Suitable for bathroom zone 2 Requires 2 x G9 LED lamps (max 3W, not included) Chrome plated with clear
- ribbed glass diffuser
- Projection: 75mm Height: 315mm •
- Width: 75mm
- Smaller size available

PART CODE & DESCRIPTION

Newham Wall Light (lamp not included)

ACK CAGED WALL LIGHT

- IP44 Rated Suitable for bathroom zone 2 Requires E27 lamp (max

SY97720

- 6W, not included)
- Matt black painted finish Supplied with pull cord switch
- Projection:162mm
- Height: 286mm
- Width: 110mm

PART CODE & DESCRIPTION

Black Caged Wall Light (lamp not included) SY101448

•

All fittings shown on this page (excluding Astral SY97101) are suitable for zone 1 if used in conjunction with a 30MA RCD. For lamp options please visit our websit





68 T: +44 (0) 113 286 6686 www.sycamoreLED.com

IP44 Rated - Suitable for

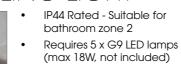
- bathroom zone 2
- Matt black painted metalwork with matt white glass shades
- Projection:175mm
- Requires 3 x G9 LED lamps
- (max 3W, not included)
- Dia: 395mm

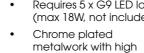
SY97505

SY94989

PART CODE & DESCRIPTION







- Projection:130mm

Dia: 240mm

SY97988

SY93311

SY97638

(max 10W, not included) Chrome plated

IP44 Rated - Suitable for

Requires 4 x G9 LED lamps

(max 3W, not included)

metalwork with faceted

SY97489

bathroom zone 2

Chrome plated

Projection: 400mm

bathroom zone 2

Chrome plated

glass shade

Dia: 200mm

Requires 1 x E27 lamp

metalwork with clear

Projection:245mm

(max 10W, not included)

glass crystals

Dia: 490mm

metalwork with clear spiral design glass shade

Projection: 300mm

G9

Requires 1 x E27 lamp

IP44 Rated - Suitable for bathroom zone 2

BRITTON WALL LIGHT



- IP44 Rated Suitable for bathroom zone 2
- Requires 1 x G9 LED lamp
- (max 18W, not included) Chrome plate with clear
- and frosted glass
- Projection: 130mm
- Height:155mm
- Width: 85mm

PART CODE & DESCRIPTION Britton Wall Light (lamp not included)

SY53385

IP44 Rated - Suitable for

Built in 12W LED (3000K)

Textured black finish with

bathroom zone 2

Total lumens 520lm

Projection: 170mm

white diffuser

Height: 450mm

Width: 135mm



PART CODE & DESCRIPTION Astral LED Wall Light Warm White

SY97101

HAMPTON WALL LIGHT



IP44 Rated - Suitable for bathroom zone 2 Requires E14 lamp (max

- 4W, not included)
- Clear glass and chrome plate
- Supplied with pull cord switch
- Projection: 200mm
- Height: 280mm
- Width: 140mm

PART CODE & DESCRIPTION Hampton Wall Light (lamp not included)

SY77804

ARCH WALL LIGHT



PART CODE & DESCRIPTION Arch Wall Light (lamp not included)

IP44 Rated - Suitable for bathroom zone 2

- Requires E27 lamp (max 10W, not included)
- Satin brushed Gold plated finish with clear ribbed glass
- With pull cord switch
- Projection: 229mm
- Height: 302mm
- Width: 150mm

SY97007

RECHARGEABLE LITHIUM BATTERY SENSOR LIGHT

The new Nova Pro lithium battery light is perfect for situating within cabinets, cupboards or drawers. The unit features a integrated PIR sensor, to automatically turn the light on when movement is sensed within a 4 metre range. When no further movement is detected after 20 seconds, the unit will turn itself off.

It features a slim, discreet profile, with a diffused natural white LED illuminated panel. It is also easily removed from its magnetic brackets for charging. USB-C charging cable included

The battery light will last for one month based on 5 minutes use per day, and takes 2.5 hours to charge from empty to fully charged.

	TE OLIN HOLLING O		
TECHNICAL INFO			
	Finish	Silver	
	Lithium Battery	5V	
	Battery Capacity	600mAh - 2400mAh	
	Lighting Time	1 Month (based on 5 minutes usage per day without charge)	
	Re-charge Time	2.5 hours from no charge to full	
	Charging	Via USB cable (included)	
	Colour Appearance	Natural White	
	Colour Temperature	4000K - 4500K	
	PIR Sensor Max Distance	4m	
	Guarantee	12 Months	

С€₩₩₽₽₩₽₽₽₽₽

PART CODE & DESCRIPTION

Nova Pro 205mm	SY9039
Nova Pro 305mm	SY9040
Nova Pro 405mm	SY9041
Nova Pro 505mm	SY9042



SIRIUS RECESSED/SURFACE LED CABINET LIGHT (ELG CABINET LIGHT



The Sirius has a diffused cover to mimic the appearance of halogen cabinet lights, and has no visible LED points. Sirius also has a 120 degree beam angle, which fills cabinets or vanity areas, and eliminates dark spots. The fitting is IP44 rated so suitable for use in a bathroom, ideal for cabinets or shelving.

PART CODE & DESCRIPTION

Recessed Brushed Nickel/Warm White	SY7453BN/WW
Recessed Brushed Nickel/Natural White	SY7453BN/NW
Recessed Chrome/Natural White	SY7453CC/NW
Surface Brushed Nickel/Warm White	SY7462BN/WW
Surface Brushed Nickel/Natural White	SY7462BN/NW
Surface Chrome/Natural White	SY7462CC/NW

COMPATIBLE POWER CONVERTERS

8W 12Vdc LED Power Converter (1 - 3 lights)	SY9980B
15W 12Vdc LED Power Converter (1 - 5 lights)	SY9739B
20W 12Vdc LED Power Converter (1 - 6 lights)	SY7350C

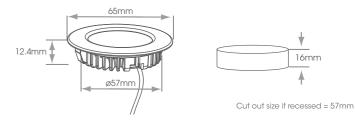
COMPATIBLE ACCESSORIES

Sensors & Switches	Page 78-81
Wi-Fi 4 Zone Controls	Website
2m (SY7183) or 5m (SY7183/5) Extension Cable	

TECHNICAL INFO

Finish	Chrome or Brushed Nickel
Power Supply	12Vdc
Cable Length	2m
Guarantee	5 Years
Colour Appearance	Warm White* or Natural White
Colour Temperature	3000K - 3500K or 4000K - 4500K
Total Lumens	WW - 140lm NW - 140lm
Colour Rendering Index	Ra 84
Wattage	2.6W
IP Rating	IP44
Beam Angle	120°

 * Warm White only available in Brushed Nickel



COB IP65 LED FLEXIBLE STRIP 3m REEL



This COB LED strip features LED points within close proximity to each other, creating a uniform light output with no spotting, and is IP65 rated, which is suitable for installation within a bathroom. This LED strip also comes with VHB (Very High Bond) tape.

PART CODE & DESCRIPTION	
COB IP65 3m Reel Warm or Natural White	SY9093WW or NW
Accessories	
Sensors & Switches	Page 78-81
Wi-Fi 4 Zone Controls	Website
Aluminium Extrusions	Page 74
2m (SY7183) or 5m (SY7183/5) Ex	tension Cable



TECHNICAL INFO	
Power Supply	12Vdc
Adhesive	3M VHB
Cable Length	2m at both ends
Colour Appearance	Warm White or Natural White
Colour Temperature	3000K - 3500K or 4000K - 4500K
Colour Rendering Index	> Ra 80
Wattage	4W/m
IP Rating	IP65
Cut Marks	Every 25mm
LEDs per metre	480

COMPATIBLE POWER CONVERTERS

15W 12Vdc LED Power Converter (up to 3m)	SY9739B
20W 12Vdc LED Power Converter (up to 5m)	SY7350C
30W 12Vdc LED Power Converter (up to 7m)	SY7715A

ARC IP67 LED FLEXIBLE STRIP



5000mm | + 7mm / / | \ \ \ + 4

ASTRAL IP65 LED FLEXIBLE LED STRIP



PART CODE & DESCRIPTION

1M LED Strip Warm or Natural White	SY8983WW or I
2M LED Strip Warm or Natural White	SY8984WW or I
3M LED Strip Warm or Natural White	SY8985WW or I

COMPATIBLE POWER CONVERTERS

15W 12Vdc LED Power Converter (3m max)	SY9739B
20W 12Vdc LED Power Converter (5m max)	SY7350C
30W 12Vdc LED Power Converter (7m max)	SY7715A



The super-slim ARC LED strip offers a discreet, dot-less uniform light line. It can be recessed or surface mounted into or under cabinets or cupboards, alcoves or wall features

The super-slim ARC can negotiate 90 degree internal and external corners without creating any dark spots, and at 1.5w per metre, it is very energy efficient.

The product is IP67 rated so it is totally waterproof and perfect for enhancing any bathroom design.

TECHNICAL INFO

Power Supply	12Vdc
Adhesive	3M VHB
Cable Length	2m at both ends
Guarantee	5 Years
Colour Appearance	Warm White or Natural White
Colour Temperature	3000K - 3500K or 4000K - 4500K
Colour Rendering Index	> Ra 90
Wattage	1.5W/m
IP Rating	IP67
Cut Marks	Every 25mm
LEDs per metre	60

COMPATIBLE ACCESSORIES

Sensors & Switches Wi-Fi 4 Zone Controls 2m (SY7183) or 5m (SY7183/5) Extension Cable

This LED strip is available in warm or natural white, and is IP65 rated so ideal for use in a bathroom.

TECHNICAL INFO

Power Supply	12Vdc	
Adhesive	3M VHB	
Cable Length	1.5m at one end	
Guarantee	5 Years	
Colour Appearance	Warm White or Natural White	
Colour Temperature	3000K - 3500K or 4000K - 4500K	
Colour Rendering Index	WW - Ra 85 NW - Ra 85	
Wattage	4W/m	
IP Rating	IP65	
Cut Marks	Every 50mm	
LEDs per metre	60	

COMPATIBLE ACCESSORIES

Sensors & Switches	Page 78-81
Wi-Fi 4 Zone Controls	Website
Aluminium Extrusions (Various available)	Page 74
2m (SY7183) or 5m (SY7183/5) Extension Cable	
8.3mm (w) x 4.2mm (d)

Page 78-81

Website

ALUMINIUM EXTRUSIONS

Mounting LED strip within an extrusion not only helps to keep runs straight and neat, it also assists with heat dissipation, therefore prolonging the life of the LED strip. A diffuser finishes off the clean look, and provides protection from dust and water splashes. We have various styles available depending on the application.



VERVE IP67 15MM LED PLINTH LIGHT



RT CODE & DESCRIPTION

Verve 15mm Plinth 4 Light Kit* Verve 15mm Plinth 10 Light Kit* Verve 15mm Plinth Additional Light Black Cover 9936WW or CW 9928A/WW or CW 9937WW or CW



* Power converter included i (max 10 lights)

SIRIUS 1944 SQUARE LED PLINTH LIGHT



Sirius Square Plinth 3 Light Kit*	

Power converter included in kit (max 3 lights)



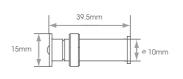
The small and discreet recessed Verve plinth light is available with either cool or warm white LED, giving a choice to suit any particular bathroom design. The plinth lights are IP67 rated, making them suitable for use in a bathroom. An optional black cover is also available.

TECHNICAL INFO

Finish	Stainless Steel	
Power Supply	12Vdc	
Cable Length	1.5m	
Guarantee	5 Years	
Colour Appearance	Warm White or Cool White	
Colour Temperature	3000K - 3500K or 6000K - 6500K	
Wattage	0.2W	
IP Rating	IP67	

COMPATIBLE ACCESSORIES

Sensors & Switches Wi-Fi 4 Zone Controls 2m (SY7183) or 5m (SY7183/5) Extension Cable



Cut out size = 10mm

Page 78-81

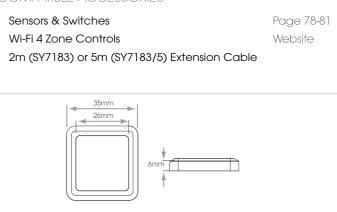
Website

The small square plinth light is part of our Sirius collection which features a diffused cover to hide the LED points within the fitting for a sleek look. The square plinth light is surface mounted, and is easily installed using the strong adhesive back included.

TECHNICAL INFO

Finish	Stainless Steel
Power Supply	12Vdc
Cable Length	2m
Guarantee	5 Years
Colour Appearance	Warm White or Natural White
Colour Temperature	3000K - 3500K or 4000K - 4500K
Wattage	1.5W
IP Rating	IP44

COMPATIBLE ACCESSORIES



VEGA IP44 ILLUMINATED LED SHELF

С€ЁС□₮₩₫конѕ



This LED shelf features a stylish panel, with a natural white light TECHNICAL INFO emitted through the shelf from the LED situated within the aluminium.

The shelf is easily installed using the hanging brackets supplied and is available in 400mm or 600mm lengths.

The maximum load of the shelf is 3KG and is suitable for installation in bathrooms zones 1 and 2.



Finish	Aluminium
Power Supply	240V
Cable Length	2m
Colour Appearance	Natural White
Colour Temperature	4000K - 4500K
Wattage	13W/16W
IP Rating	IP44

SIRIUS **IP44 ILLUMINATED LED FLOATING SHELF**

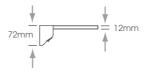


This LED shelf features a stylish opal acrylic panel, with a TECHNICAL INFO natural white glow emitted through the shelf from the LED situated within the aluminium hanging bracket.

The shelf is easily installed using the included hanging brackets, and is available in 600mm or 900mm lengths.

The maximum load the shelf can hold is 3 kilograms, and is suitable for installation in bathrooms zones 1 & 2.





PART CODE & DESCRIPTION

Vega IP44 Illuminated LED Shelf 400mm SY8939 Vega IP44 Illuminated LED Shelf 600mm SY8940

С€ЁК□₮₩₫конѕ

Finish	A
Power Supply	24
Cable Length	2r
Guarantee	5
Colour Appearance	Ν
Colour Temperature	40
Wattage	10
IP Rating	IP.

Aluminium 40V m Years Vatural White 1000K - 4500K 0W/15W P44

PART CODE & DESCRIPTION

Sirius IP44 Illuminated LED Floating Shelf 600mm SY7417A Sirius IP44 Illuminated LED Floating Shelf 900mm SY7418A



78

WIRELESS INFRARED CELESSINFRARED

This new sensor is the ideal solution for wireless motion detection within a bathroom.

The IP54 rated sensor uses passive infra red technology to detect motion and wirelessly switches connected lighting on. It will automatically switch lights off after no further movement has been detected after 30 seconds, however this can be adjusted to suit from 30 seconds up to 60 minutes (requires remote control to enable adjustments). The remote can also adjust the brightness sensitivity from 20% to 100%, with the default brightness setting being 100%.

The sensor detects movement within a 120 degree angle, up to a range of 7 metres. The sensor head is attached to the base magnetically so is very easy to rotate. The base of the sensor is very simple to install using the adhesive pad attached.

equires one receiver per power converter.

TECHNICAL INFO

Finish	White
Power Supply	12/24Vdc
Sensor Distance	Up to 7m
Sensor Range	120°
Adjustable Timer	30 - 60 minutes (remote required)
IP Rating	IP20
Mounting	Surface via adhesive pad
Battery	CR123A 3V
Guarantee	12 Months

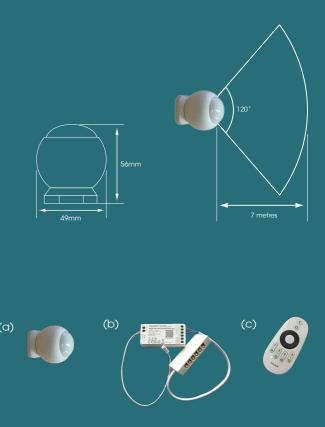
PART CODE & DESCRIPTION

(a) Wireless Passive Infra Red Sensor	SY8963RF/A
(b) Receiver	SY7542B
(c) Remote control*	SY9565

Remote only required if adjustments to the timer/brightness sensitivity need to be made









PASSIVE INFRA RED

SENSOR -----


С€ЁКФѼ҈Ѿ҄ҝонѕ

TECHNICAL INFO

Finish	White
Power Supply	12/24Vdc
Cable Length	Sensor Cable - 2m, Input Cable - 1m Output Cable - 1m
Max Current	10A
Sensor Distance	1 - 3m
Sensor Range	120°
Adjustable Timer	30 - 150 seconds
Wattage	12Vdc 100W 24Vdc 200W
IP Rating	IP20
Mounting	Recessed or Surface (Vertical or Horizontal)
Guarantee	12 Months

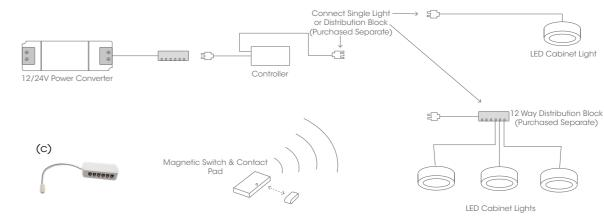
input 240Vo רוווך Power Converte + Time 12Vdc/24 Input 12Vdc/24vdc

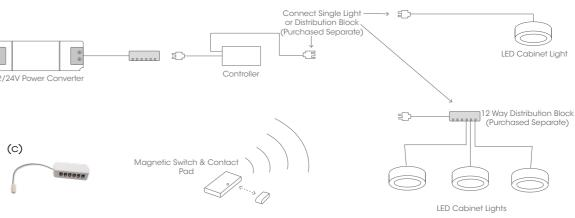
WIRELESS MAGNETIC DOOR SENSOR



light, a 6 Way Distribution Block can be purchased separately if required.

TECHNICAL INFO		PART CODE & DESCRIPTION -	
Finish	Silver	Single Door Sensor Kit	SY2449/1
Power Supply	12/24Vdc	Double Door Sensor Kit	SY2449/2
Cable Length	200mm	Triple Door Sensor Kit	SY2449/3
Guarantee	12 Months	Quad Door Sensor Kit	SY2449/4
Max Current	8mA	Kits include 1 x controller (b) and	specified number of
Sensor Distance	5m	magnetic door sensor switches (a)	specilled humber of
Wattage	12Vdc - 36W 24Vdc - 72W	6 Way Distribution Block (c)	SY7637
IP Rating	IP20		

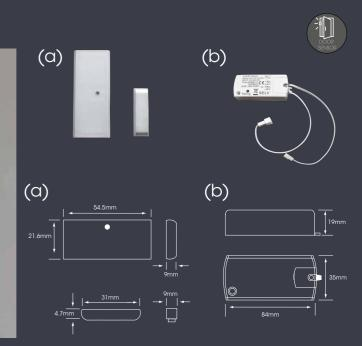




PART CODE & DESCRIPTION

(a) Passive Infra Red Sensor

SY8815A



ICON 15 & 30



	lcon 15	Icon 30
Extract Volume	19 l/sec (69 m ³ /h)	32 l/sec (117 m ³ /h)
Sound Pressure d B (A) @ 3M	28.8	33.3
Impeller	Axial	Mixed centrifugal/axial
Mounting (wall/ceiling)	Recessed	Recessed and Surface
Weight (Kg)	0.74	1.11
Ductable	Up to 4m	Up to 9m
Outlet (dia)	100mm (4 inch)	100mm (4 inch)
Power (watts)	9.4	26.4
Voltage	230V/1PH/50Hz	230V/1PH/50Hz
Max Amb. temp	40°C	40°C
IP Rating	IPX4	IPX4

CELLE ROHS Not applicable to low voltage model (SY7079), please call us for further information.

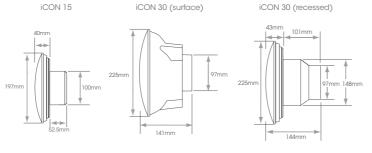
QUIETAIR



The Icon 15 is ideal for situating in smaller applications, such as toilets, en-suites, shower rooms and small bathrooms. Recessed into the wall or ceiling, it is stylish and unobtrusive, even in the smallest space. Icon 30 is quiet, powerful and designed for recessed or surface mounting in walls or ceilings in larger toilets, bathrooms and utility rooms.

The Icon 30S Low Voltage fan is ideal for locating within a shower cubicle or above a shower head.

iCON 15 Extractor Fan	SY7070
iCON 30 Extractor Fan	SY7101
PCM Module - Pull Cord Module	SY7071
TM - Adjustable Timer Module	SY7072
HTM Module - Adjustable Humidity/Pull Cord/Timer	SY7094
PRTM Module - Passive Infra Red/Timer Module	SY7095
PRHTM Module - Passive Infra Red/Humidity/Timer Module	SY7096
iCON 15 Anthracite Cover	SY7097ANTH
iCON 15 Chrome Cover	SY7097CC
iCON 15 Sandstone Cover	SY7097SAND
iCON 15 Silver Cover	SY7097SIL
iCON 30 Anthracite Cover	SY7098ANTH
iCON 30 Sandstone Cover	SY7098SAND
iCON 30 Silver Cover	SY7098SIL
Terracotta 100mm Cavity Wall & Grille Kit	SY7099
Terracotta Flexible 100mm Cavity Wall & Grille	SY7100
iCON ECO 30S Low Voltage Extractor Fan*	SY7079
Pull Cord/Timer Module for (SY7079) Low Voltage Fan	SY7080



QuietAir combines contemporary design with ultra low noise levels and outstanding energy efficiency. QuietAir sets new standards for the reliable, low cost ventilation.

Suitable for toilets, en-suites and bathrooms; and at just 25dB(A) you will hardly hear the fan running, even at night!

PART CODE & DESCRIPTION

Dimensions are given in mm

QuietAir QT 100B	SY7073
QuietAir QT 100T (With Timer)	SY7074
Terracotta 100mm Cavity Wall & Grille Kit	SY7099
Terracotta Flexible 100mm Cavity Wall & Grille	SY7100

AIR-STREAM PRO

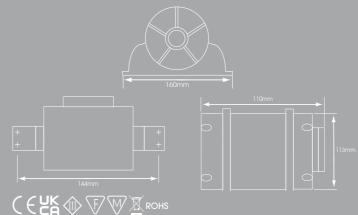






WITH LED LIGHT AND TIMER





0,8,12,24

Interval timer, auto start (hours)

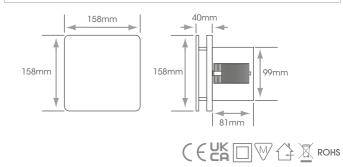
The Air-Stream Pro fan has a slim, compact and light design, suitable for bathrooms, en-suites and toilets, Designed to be fitted into walls and ceilings, this modern design is easy to wipe clean and duct over short lengths (2m max). The fan also features an integrated delay timer and a silicon steel motor with built in cut off protection.

This ultra-quiet fan is an ideal solution for removing damp moist air, odours and airborne pollutants.

PART CODE & DESCRIPTION	
Air-Stream Pro 4" Extractor Fan Chrome	SY7059CC
Air-Stream Pro 4" Extractor Fan White	SY7059WH
Air-Stream Pro 4" Extractor Fan Black	SY7059BK
Air-Stream Pro 4" Extractor Fan Stainless Steel	SY7059SS

TECHNICAL INFO

Finish	White/Chrome/Stainless Steel Effect/Black
Timer	Yes
Cut Out	105mm
Air Volume (cbm)	74.8
Noise Level (Db)	35
IP Rating	IPX4
Guarantee	2 Years



Highly reliable fan in a modular design for ease of installation and maintenance. The fan light is designed to provide light/extraction over shower cubicles and is manually operated by a remote switch (not included) and also features a timer control. The fan comes with a fixing bracket and is compact and ductable over short lengths (3m).

The kit contains the fan with timer, 3m flex duct, ties, 12Vdc LED lamp in either natural or cool white, chrome and white grilles and an external grille.

PART CODE & DESCRIPTION

Shower Fan Kit with Natural or Cool White LED

SY7688A/NW or CW

TECHNICAL INFO

Finish	White or Chrome
Timer	Yes
Cut Out	100mm
Air Volume (cbm)	108
Noise Level (Db)	39
IP Rating	IPX4
Guarantee	2 Years
LED Wattage	NW - 3.6W WW - 4W

DUAL VOLTAGE SHAVER SOCKET CHROME



SHAVER SOCKET WHITE



DUAL VOLTAGE SHAVER SOCKET BLACK

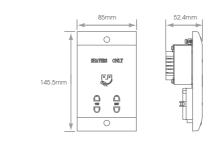


This Dual Voltage shaver socket is available in a chrome plated finish with a bevelled edge.

PART CODE & DESCRIPTION



This shaver socket is suitable for use in bathrooms as required by IEE wiring regulations B\$7671: 2001 Section 601

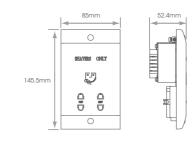


This Dual Voltage shaver socket is available in a white finish with square edges.

PART CODE & DESCRIPTION

Dual Voltage Shaver Socket 240/110V White

This shaver socket is suitable for use in bathrooms as required by IEE wiring regulations BS7671: 2001 Section 601



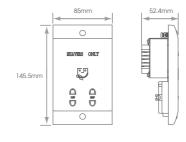
SY9258

This Dual Voltage shaver socket is available in a matt black finish with square edges.

PART CODE & DESCRIPTION

Dual Voltage Socket 240/110V Black

This shaver socket is suitable for use in bathrooms as required by IEE wiring regulations BS7671: 2001 Section 601



SY9660BK

BATHROOM REGULATIONS

All installations must comply to guidelines based on the zonal requirements. These regulations apply to domestic installations only. SycamoreLED.com recommends that all electrical work carried out is done by a suitably qualified electrician in accordance with the

current IET wiring regulations (18th edition).

Bathroom lights are classified using an IP (Ingress Protection) rating. The IP characters are followed by 2 numbers which refer to the level of protection against the ingress of foreign bodies (1st number) and protection against the ingress of liquids (2nd number).

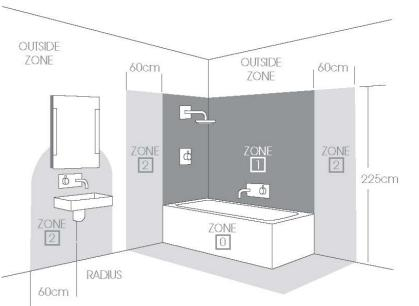
Zone 0 - is inside the bath or shower. Any fitting used in this zone must be low voltage (max 12v) and be rated at least IP67 (immersion proof).

Zone 1 - is an area above the bath to a height of 2.25m from the floor. In this zone a minimum rating of IPX4 is required.

Zone 2 - is an area stretching 0.6m outside the perimeter of the bath and to a height of 2.25m from the floor. In this zone a minimum of IPX4 is required. Around a wash basin, a radius within 60cm is considered as zone 2.

Outside zones - has no special requirements unless water jets are likely to be used for cleaning purposes.

All zones - any electrical circuits in a bathroom must be protected by a 30 mA Residual Current Device (RCD). Electrical equipment exposed to water jets for cleaning purposes must be at least IPX5.



0	1	2	3	4	5	6
No protection	Protected against touch by hand	Protected against touch by fingers	Protected against tools and wires	Protected against tools and small wires	Limited dust ingress protection	Total dust ingress protection
	(50mm)	(12mm)	(2.5mm)	(1mm)	protocilori	protocilion

Second digit - Liquids								
0	1	2	3	4	5	6	7	8
No protection	Protection against condensation	Protection against water spray 15 degree from the vertical	Protection against water spray 60 degree from the vertical	Protection against water spray from any direction	Protection against low pressure water jets from any direction	Protection against high pressure water jets from any direction	Protection against immersion between 15cm and 1m depth	Protection against long term immersion under pressure

Please call our dedicated technical team for help with bathroom regulations, lighting plans or any other technical queries T: 0113 2866686 or email tech@sycamoreLED.com

Looking for further assistance?

GLOSSARY OF ICONS AND TECHNICAL DATA

\in	Indicates the compliance with the low voltage and electromagnetic compatibly
UK CA	Indicates the compliance with the applicable requirements from products sold within the UK.
	Class I lighting: includes earth protection as a complementary security measure against electrical shocks
	Class II lighting: includes a reinforced or double insulation as a protection against electrical shocks
	Class III lighting: the protection against electrical shocks comes from the supply of very low voltage tension
F	Suitable for installation on normally combustible surfaces
\mathbb{M}	Suitable for use in furniture
	For indoor use only
	WEEE Compliant
ROHS	ROHS compliant
5 VEAR CLARANTEE	Our products carry a 5-year warranty. This excludes battery operated products, accessories, pendant lighting and power ports. Please refer to our website for further information on our terms and conditions
TUNĂBLE	This product can be changed from warm/natural/cool white LED using a built in buttons or remote (see individual product spec).
SWITCHABLE	This product can be changed from warm/natural/cool white LED and dimmed using a built-in switch.
**	The product features a built-in Bluetooth Speaker to stream music from connected devices.
DIMMARIE	Dimmable using built in controls. (mirrors and cabinets only)
	This product features a built-in shaver socket.
USB USB	The product features USB ports for charging purposes. Please see individual specification for further details.
\$\$\$\$\$	This product features a built-in demister pad.
	The product will switch on when a built-in button is physically touched. Touch again to turn off.
(((≮)))	This product features a built-in wireless charger for charging compatible devices.
	This product features a rechargeable lithium battery (changed via USB)
((1997))	The product will switch on once a hand is waved within a specified distance from the sensor. Wave again to turn off.
K	This product will switch on when it senses movement within a specific range, and switch off once no further motion is detected.
	The product will switch on connected lights when the door is opened, Close door to switch off.

Colour Appearance and Colour Temperature

The most common terminology is to classify colour temperature as one of three options. These being warm white (approx 3000k), natural white (approx 4000k) and cool white (approx 6000k).

Colour Rendering Index (CRI)

This is a figure that indicates the accuracy of the reflective surface colour of an object when subjected to artificial light. For example an object in daylight on a reasonably sunny day will be subject to a CRI of 100 from the light source, which in this case would be daylight, the sun. Theoretically the colour of an object will be 100% true.

Once the same object is placed into a dark room and a light fitting with a CRI of 85 is illuminating it, then the colour of that object will be 85% of its true colour. Therefore the higher the CRI, the more accurate the colour.

Colour temperature has a bearing on this as a white object would appear "yellow" if illuminated by a warm white light source. Careful consideration has to be taken to ensure that the correct type of light with the correct CRI and colour temperature is selected for any given installation.

A CRI of 80 is the minimum standard.

Total Lumens

This relates to the amount of light (lumens) emitted from a light fitting in relation to the amount of power it uses to create this output. There are now regulations in place that state minimum lumens per watt criteria and any lights that do not conform aren't able to be used in certain applications. Advice should always be taken to ensure that the correct lighting is used on any installation

Beam Angles

The beam angle of a light fitting allows the installer to determine the spacing of light fittings as to achieve the most uniform, consistent lighting onto the desired area.

Sustainability Matters

At Sycamore Lighting, we understand the need for sustainable products and practices to meet the needs of our current customers & stakeholders. without compromising the ability of future generations to meet their own needs. Please visit our website for our full Sustainability Matters promise.

ERP Directive

ERP Directive effective from 5th December 2019, commission regulation (EU) No 2019/2020 laid down new eco-design requirements for light sources and separate control aears.

Furthermore, the energy labelling was newly regulated and simplified in scope and was introduced for light sources from 1st September 2021.

A typical ERP label is shown.

Enabled

LEDs and LED controls are the future of lighting, and as LED capabilities continue to evolve and expand, new markets are opening up all the time. Developing new, innovative solutions for tomorrow's new LED applications takes significant investment in research and design, so by joining the EnabLED licensing program, Sycamore LED has gained access to over 490 Signify inventions and patented technologies, which we can now build into our own products. With access to these cutting-edge technologies, we can agin greater freedom to design optimal solutions for our products. We can shorten our time to market and also achieve an excellent balance of cost-toquality including cost-effectiveness in our component sourcing.

Please visit www.sianifv.com/enabled to confirm which companies are currently licensed in the scheme and what the EnabLED licensing program covers in more detail.



ENERG[†]

Æ

В

TERMS & CONDITIONS

- 1. DEFINITIONS: a) The 'seller' means Sycamore Lighting Ltd. b) The "buyer" means the person who buys or agrees to buy the goods from the seller. c) The 'goods' means all items which the buyer agrees to buy from the seller.
- 2. GENERAL: Orders are only accepted subject to the Conditions of Sale set out below and the seller shall not be bound by any other terms, written, verbal or implied, or which are conditions customary in the trade and whether contained in customer's order or not. These conditions shall apply unless expressly varied by the seller in writing.
- 3. TERMS: Credit accounts are nett strictly within 30 days. re-possess or inspect them. Interest at a rate of 3% per annum above NatWest base rate, together with any expenses incurred in collecting 9. BREACH AND INSOLVENCY: If the buyer breaches any payments, will be added to the agreed price in respect of condition of this contract or becomes subject to an any part thereof not paid, on or before the due date. Where Administration Order or becomes bankrupt or has a a new account is to be opened two trade references are receiver appointed for or distress is levied on any part of required. The seller has the right to discontinue delivery its assets or business or goes into liquidation or makes any without notice if the buyer defaults in payment, or if composition with its creditors, the seller shall be entitled (whether in respect of this contract or any other) to: a) circumstances warrant such discontinuance. The seller also has the right to refuse credit terms to a buyer for any Withhold any further deliveries to the buyer and/or cancel reason. Pro-forma orders will only be delivered when the the contract without liability; b) Appropriate any payment made by the buyer to such of the goods (whether supplied seller has received payment in full, including confirmed under this contract or any other) as the seller shall think fit; clearance of any cheque. c) Immediate payment of all sums whatever, owing by the 4. PRICES: Whilst every endeavour will be made to deliver at buyer to the seller notwithstanding any previous agreement the prices quoted, the seller reserves the right to invoice to the contrary; d) Exercise any of its right pursuant to clause at the price ruling at the date of delivery. All prices are 8 above.
- subject to VAT at the rate prevailing at the date of invoice.
- 10. PRODUCT INFORMATION: Although the seller shall use its best RISK AND DELIVERY: a) Goods are delivered to the buyer 5. endeavours to ensure that the information contained in the when the seller makes them available to the buyer (or any seller's catalogue is correct at the time of going to press, the agent of the buyer) at the sellers premises or other delivery seller shall not be under any liability for any damage, loss point agreed by the seller and risk in the goods passes or expense resulting from any error or omission contained when they are delivered to the buyer. b) The seller shall in the seller's catalogue. Goods supplied may vary in detail not be liable for any penalty, loss, injury, damage or failure from the illustrations, drawings and descriptions (which in delivery from any cause at all nor shall any such delay are approximate and for guidance only) in the seller's or failure entitle for any buyer to refuse to accept any catalogue as a result of improvements or modifications. delivery or to repudiate the contract. c) Any dates quoted Colour finishes will be maintained as accurately as possible. by the seller for delivery of the goods are approximate but matching cannot be guaranteed. only and shall not form part of the contract and the buyer 11. FORCE MAJEURE: The seller shall not be liable for any acknowledges that in the performance expected of the default due to any act of God, war, strikes, lock-outs or seller no regard has been paid to any quoted delivery other industrial action, difficulties in obtaining labour or dates. parts, government or other restrictions or regulations or CARRIAGE AND ADMINISTRATION CHARGES: An other event beyond the reasonable control of the seller. 6.
- administration charae of £5.00 will be added to all orders 12. LAW AND JURISDICTION: All disputes arising out of or in under £30.00. A carriage charge of £8.50 will be added to connection with the contract shall be governed by English all invoices on orders of under £150.00 excluding VAT to UK law and the buyer accepts the jurisdiction of the Courts Of mainland addresses. All offshore islands and EC countries England. will incur a separate delivery charge, based on the weight 13. RETURN AND RESTOCKING: When goods are agreed for a of the total order. Please note administration and delivery return or cancellation the buyer shall pay a handling or charges are subject to change without prior notice.
- 7. CLAIMS: Claims must be notified in writing within seven charges involved in reprocessing products back into stock. days of receipt, otherwise responsibility cannot be The charge will be subject to change without prior notice accepted. The seller's liability shall be limited to, at the but is currently 25% of the invoiced value of the goods. Non seller's option, replacing the goods or refunding the price standard and special items ordered by the buyer cannot of the goods. Under no circumstances shall the liability of be accepted for return. the seller exceed the price of the goods. Replacements for 14. GUARANTEES: Terms and conditions apply to the damaged goods will be charged and credit issued on the guarantees, and lamp life of our products. Please refer to return of the damaged goods to the seller in the original our website for further details. packaging.
- 15. CUT OUT SIZES AND DIMENSIONS: These are correct at time 8. RETENTION OF TITLE: a) In spite of delivery having been of printing. We do not recommend any holes are cut until made, property in the goods shall not pass from the goods are received and checked. seller until payment in full of the price by the buyer. B) Not

withstanding delivery, property in the goods shall not pass from the seller until all other sums owed by the buyer to the seller have been paid in full. c) Until payment in full for the goods, the buyer shall hold the goods on a fiduciary basis as a bailee for the seller. d) Whilst the buyer has the right to dispose of the goods in the ordinary course of business on a bona fide sale without notice to the customer of the seller's rights hereunder, the entire proceeds of sale or otherwise of the goods shall be held in trust for the seller until payment in full for the goods. e) Until payment in full for the goods the buyer hereby grants the seller the right to enter any premises where the goods are stored in order to

restocking charge to cover administration and inspection





ENABLED Licensing Program for LED Licensing Pr

Tel: +44 (0)113 286 6686

SycamoreLED.com Unit 5A, Helios 47 Isabella Road Garforth, Leeds LS25 2DY

www.sycamoreLED.com







ARTICAD

Designed to help you sell www.articad.com

sales@sycamoreLED.com

tech@sycamoreLED.com