



SY9036SINGLE/DOUBLE—Tunable LED Bathroom Mirror Cabinet

Thank you for purchasing this SycamoreLED.com product.

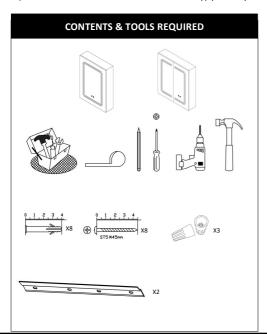
Please make sure instructions are followed carefully prior to and during installation and product is not altered, otherwise warranty may not be valid. For technical support or warranty information please visit www.sycamoreLED.com, or call our dedicated technical helpline +44 (0) 113 2866686.

IMPORTANT—Please read prior to installation

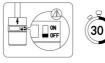
- Please read these instructions carefully before commencing any work 1)
 - Please retain these instructions for future reference

2)

- This unit must be installed by a qualified electrician in accordance with the IEE wiring regulations and building regulations 3)
- 4) To prevent electrocution switch the power off at the mains supply before installing or maintaining this fitting
- 5) Ensure others cannot restore the electrical supply without your knowledge



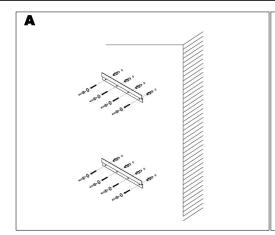


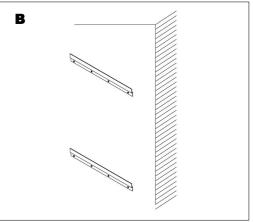




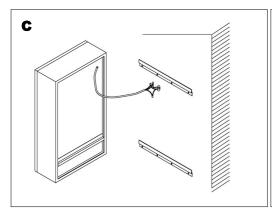


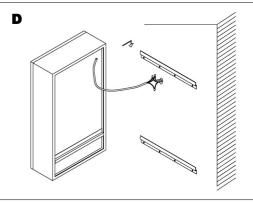
INSTALLATION INSTRUCTIONS

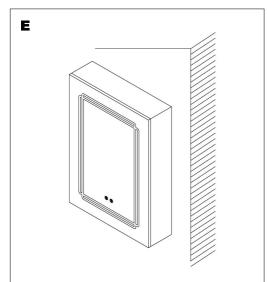




INSTALLATION INSTRUCTIONS (CONT)







Colour Temperature (CCT) Change and Dimming

To select the preferred CCT, press the button on front of mirror to turn the light on/off until the correct CCT is achieved. (2700K/4000K/6500K)

The mirror will remember the chosen CCT next time the mirror is switched on. (as long as the setting was on longer than 10 seconds when last on).

To dim the light, hold down the button until the desired brightness is achieved.

Demister Function

Touch the button on the front of the mirror to turn the demister on/off.

Demister will switch off automatically after 30 minutes.

Shaver Socket

Rated voltage:220-240V,50-60Hz

Rated current:85mA

The maximum wattage for the shaver socket is 19.2W..

USB Charging Port

•5V 2A

CARE IN USE

- Please note this fitting has non replaceable parts
- Always switch off or disconnect from the mains when cleaning the product.
- We recommend cleaning with a soft dry cloth. Do not use scourers, abrasives or chemical cleaners.
- Do not allow moisture to come into contact with electrical parts
- This luminaire should not be disposed of with normal household rubbish. When a replacement is purchased, this luminaire should be returned to the
 retailer to safely dispose of (WEEE Directive effective July 2006—Waste from Electrical & Electronic Equipment)





