

SY9104 Stockholm LED Bathroom Mirror Demister

Thank you for purchasing this SycamoreLED.com product.

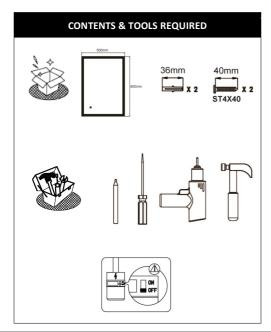
Please make sure instructions are followed carefully prior to and during installation and product is not altered, otherwise warranty may not be valid. For technical support or warranty information please visit www.sycamoreLED.com, or call our dedicated technical helpline +44 (0) 113 2866686.

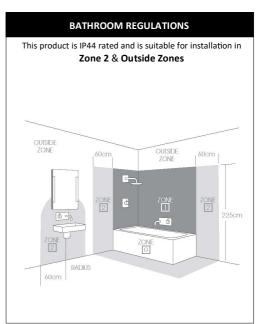
IMPORTANT—Please read prior to installation

- 1) Please read these instructions carefully before commencing any work
 - Please retain these instructions for future reference

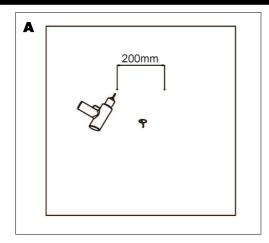
2)

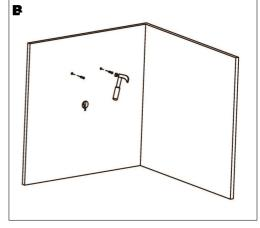
- 3) This unit must be installed by a qualified electrician in accordance with the IEE wiring regulations and building regulations
- 4) To prevent electrocution switch the power off at the mains supply before installing or maintaining this fitting
- 5) Ensure others cannot restore the electrical supply without your knowledge



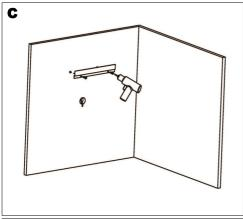


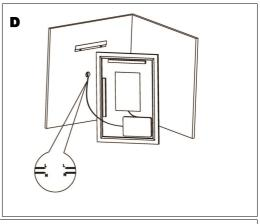
INSTALLATION INSTRUCTIONS







INSTALLATION INSTRUCTIONS (CONT)









Switching on/off

- •Pressing the touch button on the front of the mirror will switch the mirror on
- •Touch again to switch off

Demister Function

- •The demister will automatically switch on when the sensor button is pressed to switch light on.
- •Demister will switch off automatically after 60 minutes.

CARE IN USE

- Please note this fitting has non replaceable parts
- · Always switch off or disconnect from the mains when cleaning the product.
- We recommend cleaning with a soft dry cloth. Do not use scourers, abrasives or chemical cleaners.
- Do not allow moisture to come into contact with electrical parts
- This luminaire should not be disposed of with normal household rubbish. When a replacement is purchased, this luminaire should be returned to the retailer to safely dispose of (WEEE Directive effective July 2006—Waste from Electrical & Electronic Equipment)





This product contains a light source of energy efficiency class G

